ANNEX 3

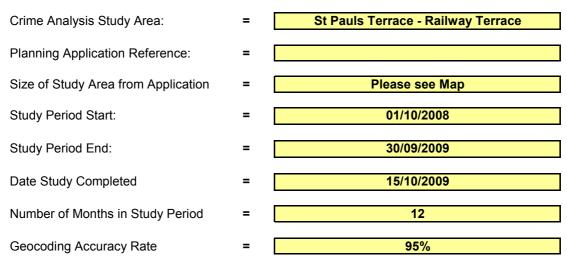
St. Pauls Terrace

Crime and Anti-social Behaviour Reports

October 2008 to September 2009

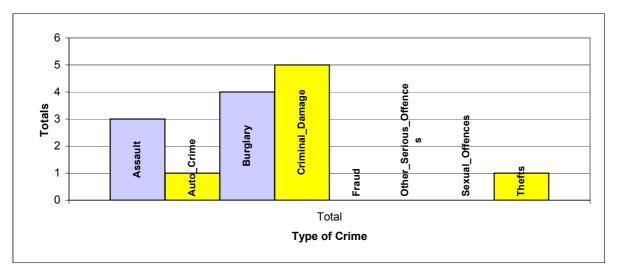


Crime Statistics



Crime Group	Total
Assault	3
Auto_Crime	1
Burglary	4
Criminal_Damage	5
Fraud	0
Other_Serious_Offences	0
Sexual_Offences	0
Thefts	1
Grand Total	14

A Table of Crime in the Study Area (Above) and corresponding Graph (Below)



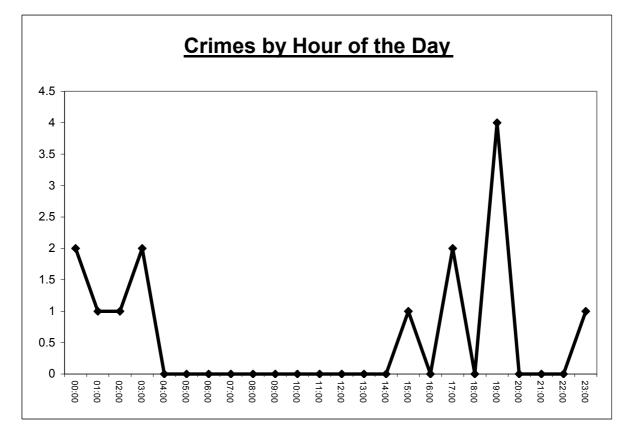
A Table of Crime by Crime Group and then Crime Type

EVENT_GROUP	HO_DESCRIPTION	Total
ASSAULT	COMMON ASSAULT ETC.	2
	OTHER WOUNDING ETC.	1
AUTO_CRIME	THEFT FROM VEHICLE	1
BURGLARY	BURGLARY IN A DWELLING	4
CRIMINAL_DAMAGE	CRIMINAL DAMAGE TO DWELLINGS	5
THEFTS	THEFT OF PEDAL CYCLE	1
Grand Total		14

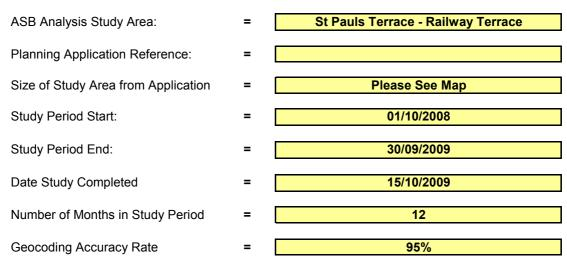
Month Total Month Total Crime Day Total Mon Jan 1 Jul 0 2 Feb 2 Aug 1 Tue 3 0 2 Mar 1 Sep Wed 2 2 Apr Oct 2 Thu May 1 2 Fri 0 Nov 3 Jun 1 Dec 1 Sat Sun 2 14 Grand Total 14 Grand Total 1.17 2 Expected Average Crime per Month = Expected Average Crime per Day =

A Table of Crime by Month of the Year and Hour of the Day in the Study Area

	00:00	01:00	02:00	03:00	04:00	05:00	06:00	07:00	08:00	09:00	10:00	11:00	12:00	13:00	14:00	15:00	16:00	17:00	18:00	19:00	20:00	21:00	22:00	23:00	Total
Total	2	1	1	2	0	0	0	0	0	0	0	0	0	0	0	1	0	2	0	4	0	0	0	1	14

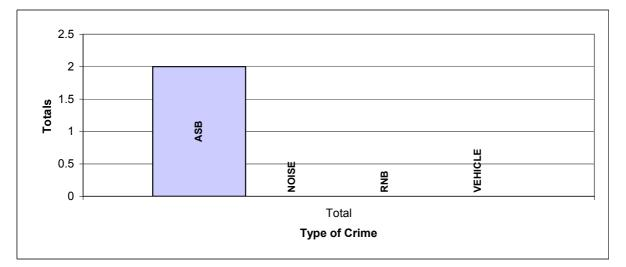


NYP ASB General Incidents Report



ASB Incident Group	Total
ASB	2
NOISE	0
RNB	0
VEHICLE	0
Grand Total	2

A Table of NYP ASB Incidents in the Study Area (Above) and corresponding Graph (Below)



THIS REPORT DOES NOT CONTAIN ANY NORTH YORKSHIRE POLICE ASB INCIDENTS THAT HAVE BEEN CONVERTED IN TO CRIMES

A Table of ASB by ASB Group and then Incident Heading

EVENT_GROUP	INCIDENT_HEADING	Total
ASB	ABANDONED	1
	NEIGHBOUR	1
Grand Total		 2

FURTHER DETAIL OF THE ABOVE DESCRIPTIONS ARE AS FOLLOWS: ABANDONED = ABANDONED CARS, COMMS = COMMUNICATIONS, VEHNUISANCE = VEHICLE NUISANCE, RNB = ROWDY AND NUISNCE BEHAVIOUR, SUBMIS = SUBSTANCE MISUSE

Month	Total	Month	Total	Day	То
Jan	0	Jul	0	Mon	
Feb	0	Aug	0	Tue	
Mar	0	Sep	1	Wed	
Apr	1	Oct	0	Thu	
May	0	Nov	0	Fri	
Jun	0	Dec	0	Sat	
				Sun	
Grand	Total	2	2	Grand Total	
Granu	TULAI	2		Granu Totai	

A Table of	IN T	P AS		ncic	Jen	is i	ју г	100	1 01	une	÷ Di	ay i	n u	ie a	Sluc	iy A	Area	<u>a</u>				
			0	ò	0	0	0	0	0	1	<u> </u>	-	<u></u>	-	1	10	_	-	1	2	Ņ	!

	00:00	01:00	02:00	03:00	04:00	05:00	06:00	07:00	08:00	09:00	10:00	11:00	12:00	13:00	14:00	15:00	16:00	17:00	18:00	19:00	20:00	21:00	22:00	23:00	Total
Total	0	0	0	0	0	0	0	0	0	0	0	0	0	0	0	0	1	0	0	0	0	0	0	1	2

